# ELECTRIC

VIVENTE | EVO | IGNITE XL | OPTI-V | OPTIMYST

# REAL

It is easy to understand the allure of a fireplace.

Providing warmth, ambience, and a mood of relaxation and calm, a fireplace can raise the character of any residential or commercial space. They can improve the look and feel of any room as a decorative feature or provide a supplemental heating source that helps reduce energy costs. If chosen with care, a fireplace can become the centrepiece of a memorable interior design, and add significant value to a property.

#### Versatile Visuals to suits all spaces

However, installing a traditional gas or wood fireplace is sometimes not achievable due to lack of access to fuel, cost of installation, or other factors. With their realistic flame effects and advanced features, Real Flame's electric fireplaces are making the ambience of flame accessible to all consumers – homeowners, renters, and commercial clients alike.

#### **Effective and efficient heating**

Real Flame's electric fireplaces are market leading in terms of visual appearance, design, and heating technology; resulting in a lower cost, green, functional, and stylish option. All Real Flame electric fireplaces can be operated without heat, providing a relaxing flame effect year-round for minimal cost.

#### Real Flame's patented technology

The patented Revillusion®, Opti-V, and Optimyst flame effects are unique in the market. From linear, to portrait, to double-sided configurations, the Real Flame range offers endless possibilities to create a stunning feature in your space.





# VIVENTE 750 | 1000 | 1500

The clever design enables the choice of creating a 1, 2, or 3-sided configuration when the product is being installed, while anti-reflective glass avoids unwanted reflections impacting upon the stunning flame effect. It is this Revillusion flame effect that truly sets Vivente apart – by removing the central mirror seen in traditional electric fires, Revillusion increases the visible depth of the firebox and allows the firebox lining to be changed to suit your interior design theme.



4 Viewing configurations included as standard



Patented Revillusion<sup>®</sup> technology doubles the visual depth of the firebox



Flame Connect App available for your smartphone



7-day programmable timer



2 fuel bed options – traditional ceramic log set and clear crystals



Anti-reflective glass





Colour-changing flame effects

8 ambient lighting themes built-in, with

the option to fully customise your own

4 back panel options to suit your décor

theme through the app



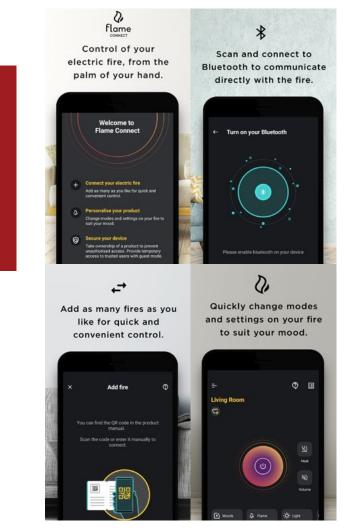
比

ComfortSaver - energy efficient 1.5kW heater, offering up to 11% saving

Real flame crackling sound effect



SmartSense technology to detect room movement



FLAME CONNECT APP

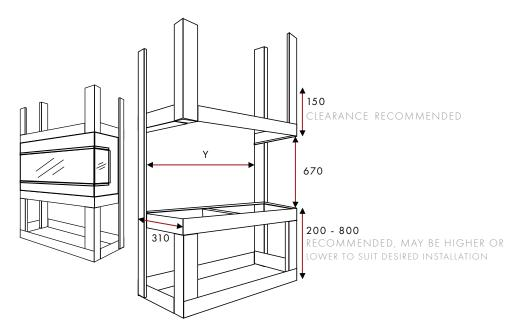
Take full control of your electric fire with the easy and convenient interface, all from the palm of your hand. Simply scan the QR code on the installation manual and connect to Bluetooth to communicate directly with your fire.

By linking ownership of your fire with your account you can prevent unauthorised product access, and enable guest mode for temporary access to other Flame Connect trusted users. The app has support for multiple languages and a choice of Fahrenheit and Celcius readout.

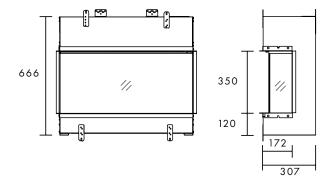
The app is available on Android and iOS.

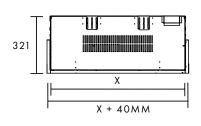
### MINIMUM FRAMEOUT DIMENSIONS

### UNIT DIMENSIONS



	VVT75-AU	VVT100-AU	VVT150-AU
Y	764	1014	1514





	VVT75-AU	VVT100-AU	VVT150-AU
Х	753	1003	1503

### BACK PANEL OPTIONS



Stone







## MULTIPLE FUEL BED THEMES













Red



Light Blue

and many more

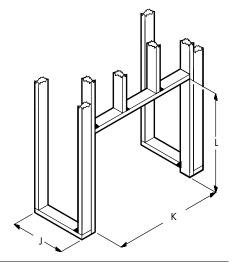




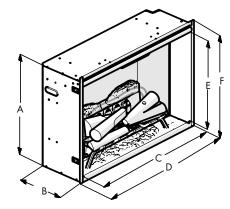
# EVO 750 900 900 P

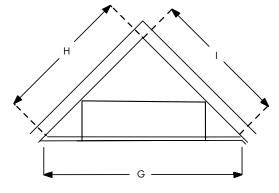
### MINIMUM FRAMEOUT DIMENSIONS

UNIT DIMENSIONS



MODEL	J	К	L
EVO750-AU	318	778	665
EVO900-AU	318	930	665
EVO900P-AU	318	930	778





MODEL	А	В	С	D	E	F	G	Н	I
EVO750-AU	654	306	746	792	578	674	1378	978	978
EVO900-AU	654	306	898	944	578	674	1524	1080	1080
EVO900P-AU	768	306	898	944	691	788	1524	1080	1080

### OPTIONAL ACCESSORIES



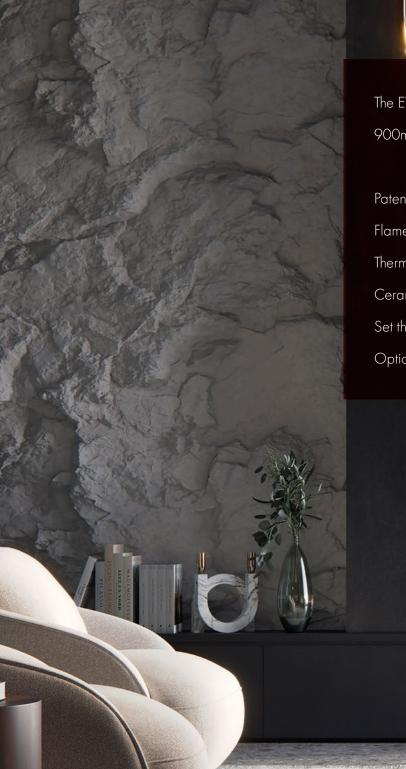
Glass EVOGLASS900P-AU EVOGLASS900-AU EVOGLASS750-AU



Door EVODOOR900P-AU EVODOOR900-AU EVODOOR750-AU



Trim EVO750TRIM-AU \*Only available for EVO750-AU



The EVO range offers endless possibilities to create a stunning feature in your space. Choose from 750mm, 900mm and 900mm Portrait sizes and various light setting options to elevate your space and transform your room

Patented Revillusion® flame technology doubles the visual depth of the firebox Flame with or without warmth for year-round comfort and enjoyment Thermostatically controlled, 2kW supplemental heating for your space Ceramic Nordic logs and coals paired with a glowing ember bed to create a warming electric flame effect Set the mood with additional lighting for a firebox glow Optional accessories for a more defined finish of the fireplace



IgniteXL<sup>TM</sup> is more lifelike and visually stunning than anything that came before it. With patented flame and heat technology. Enjoy the flawless panaramic views that ignite the senses from any angle, transforming the look and feel of any room.

The on-wall mounting is the alternative solution to recessed installation and ideal for rental properties or wall with shallow depths. The fully black powder coated solid steel surround will give an elegant finish to the room.

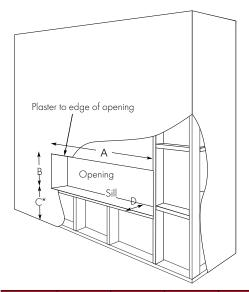




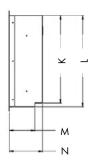
# IGNITE XL 50" | 74" | 100"

### MINIMUM FRAMEOUT DIMENSIONS

UNIT DIMENSIONS



MODEL	А	В	C*	D
XLF50	1287	406	600	160
XLF74	1897	406	600	160
XLF100	2557	406	600	160

\*C has no minimum, these measurements are for ideal viewing only 

MODE	E	Н	Į	J	К	L	м	Ν
XLF50	)	419	1306	1278	381	402	110	147
XLF74		419	1915	1887	381	402	110	147
XLF10	C	419	2576	2548	381	402	110	147

### OPTIONAL ACCESSORIES



Compatible with all XLF models

#### LF50DWS-KIT

Includes loose river rock, one large and one small piece of driftwood.

LF74DWS-KIT Includes loose river rock, one small and two large pieces of driftwood.

LF100DWS-KIT Includes loose river rock, two large and two small pieces of driftwood

# **IGNITE XL 50" INSTALLATION KIT**

### **Flexible installation**

X Accessible to all consumers – homeowners, renters, and commercial clients alike



**'Plug and play'** Surface mounted (plug-in) installation



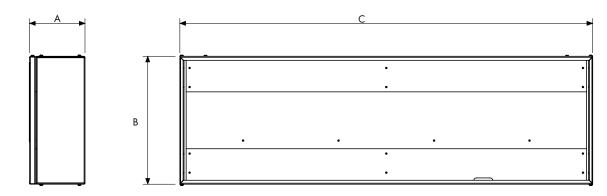
Solid steel structure Elegant cutting edge finish with solid steel surround

### Edge-to-edge



Flawless panoramic view of the dazzling flame

## UNIT DIMENSIONS



MODEL	А	В	С
XLF50IK	174	402	1297







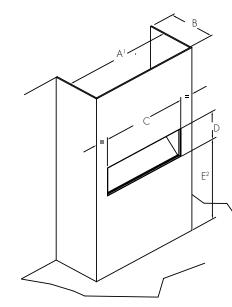
Opti-V® is the redefinition of the electric fireplace, expanding the realm of possibilities where traditional wood or gas flame installations are not possible. Design without limitations to create a flame feature that completes your perfect room. Available in two sizes, the Opti-V Single and Double transform even the most sophisticated of rooms into positively stunning spaces guaranteed to impress and inspire.

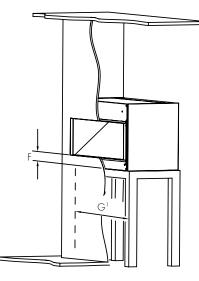




# OPTI-V SINGLE & DOUBLE

## MINIMUM FRAMEOUT DIMENSIONS





Κ

	POFIA	DOFOO
	PGF10	PGF20
A	900	1500
В	380	380
С	695 - 697	1315 - 1317
D	249 - 251	249 - 251
E	650 - 1100	650 - 1100
F	69	69
G	800	1420

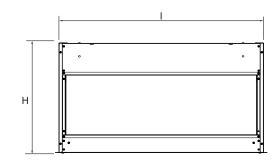
\*1 - Minimum

\*2-

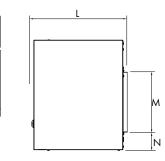
E has no minimum, these measurements are for ideal viewing only

UNIT DIMENSIONS

1.1



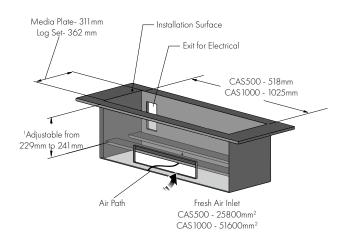
	Н	ļ	J	K	L	М	Ν
PGF10	450	736	760	694	345	248	70
PGF20	450	1356	1380	1314	345	248	70



# **OPTIMYST 500 & 1000**

#### MINIMUM FRAMEOUT DIMENSIONS

UNIT DIMENSIONS



\* 1 - 229mm if the legs are closed fully 241mm if the legs are open fully

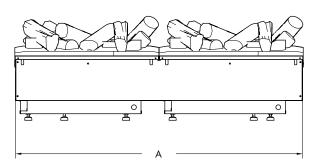
### ACCESSORIES

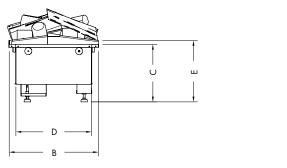


#### CAS 500 Log Kit supplied as standard



CAS 1000 Log Kit (includes two log sets) supplied as standard






		А	В	С	D	E
CAS 50	00	508	354	226	300	236
CAS 100	00	1017	354	226	300	236



#### CAS 500 Media Tray supplied as standard



CAS 1000 Media Tray supplied as standard





Realistic Optimyst flame and smoke effect and also the only water-based flame technology which is safe to touch Customisable installation length, number of visible sides, flame shape & media bed Complete sensory experience with the sound of wood fire Ideal installation for any location and any surface or finishing material

ALIMAN DO INCOMPANY



Glen Dimplex Australia Pty Ltd 8 Lakeview Drive, Scoresby, VIC 3179 T 1300 554 155 E flame@glendimplex.com.au



Glen Dimplex New Zealand Ltd PO Box 58473, Botany, Auckland T 0800 666 2824 E info@realflame.co.nz



Real Flame is a registered trademark of Glen Dimplex Australia Pty Ltd, all rights reserved.

Please refer to the Real Flame manuals for latest specs and up to date installation information. RF\_ELECTRIC 23

#### Authorised Real Flame Dealer